

Hall Effect Base Linear Current Sensor

Features:

- Diameter 9.0 mm conductor through hole
- Output voltage proportional to AC and DC current
- Wide sensing current range 0~70A at 5V voltage supply
- High sensitivity 33 mV/A
- Wide operating voltage range 3.0~12 V.
- Low operating current 3mA
- Isolation voltage 4000V
- Ratiometric output from supply voltage
- 23K Hz Bandwidth

Functional Description :

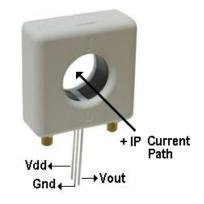


The Winson WCS1700 current sensor provides economical and precise solution for both DC and AC current sensing in industrial, commercial and communications systems. The unique package provides easy implementation without breaking original system and makes current sensing possible. Typical applications include motor control, load detection and management, over-current fault detection and any intelligent power management system etc...

The WCS1700 consists of a precise, low-temperature drift linear hall sensor IC with temperature compensation circuit and a diameter 9.0mm through hole. Users can use system's own electric wire by pass it through this hole to measure passing current. This design allows system designers to monitor any current path without breaking or changing original system layout at all. Any current flowing through this hole will generate a magnetic field which is sensed by the integrated Hall IC and converted into a proportional voltage.

The terminals of the conductive path are electrically isolated from the sensor leads. This allows the WCS1700 current sensor to be used in applications requiring electrical isolation without the use of opto-isolators or other costly isolation techniques and make system more competitive in cost.





Vout vs. Primary Current Vout

ABSOLUTE MAXIMUM RATING

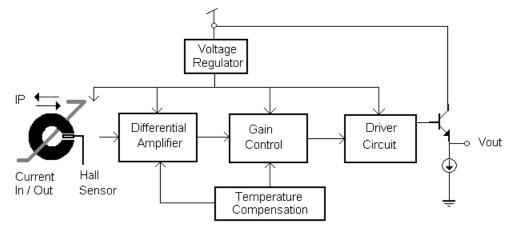
Supply Voltage, Vdd	14V
Pass Through Wire Diameter 9	0.0 mm
Output Current Sink 0.4	4mA
Output Current Source 2	2mA
Basic Isolation Voltage 400	V 00
Operating Temperature Range Ta20°C to +1	125°C
Storage Temperature Range Ts65°C to +1	150°C
Power Dissipation Pd	1 W

Order Information

(Vdd=5V)

Part No.	Sensitivity	Current range		
WCS1700	33 mV/A	DC: ±0~70A		
		AC: rms 50 A		

Function Block:





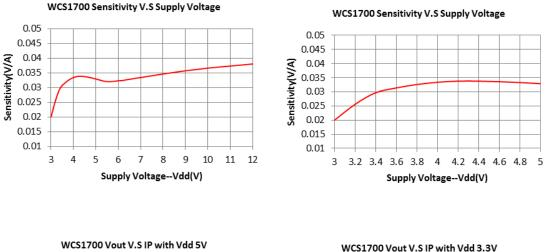
WCS1700

Electrical Characteri	(T=+25°C, Vdd=5.0V)					
Characteristic	Symbol	Test Conditions	Min	Тур	Max	Units
Supply Voltage	Vdd		3.0		12	V
Supply Current	Isupply	IP =0 A	_	3.5	6.0	mA
Zero Current Vout	Vog	IP =0 A (DC Mode	2.4	2.5	2.6	V
Conductor Through Hole				9.0		mm²
Sensitivity	Sens	IP= +-10 A	28	33	38	mV/A
Bandwidth	BW			23		kHz
Measurable Current Range	MR	Vdd=5V (DC Mode)	_	±70	_	А
		Vdd=5V (AC RMS)		50	_	
Temperature Drift	riangle Vout	Ip =0 A		±0.5	_	mV/°C
Output Noise	V _{Np-p}	_		7.5	_	mV

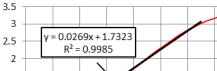
1.All output-voltage measurements are made with a voltmeter having an input impedance of at least $100 k\Omega$

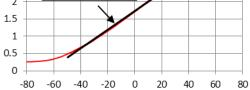
2. Do not apply any 'resistor load' on output pin, it will degrade IC's performance.

Characteristic Diagrams:



6 Output Voltage--(Vout) Output Voltage--(Vout) 5 4 0.0328x+2.4677 v = $R^2 = 0.9994$ 3 2 1 0 -90 -70 -50 -30 -10 10 30 50 70 90 Primary Current--IP(A)

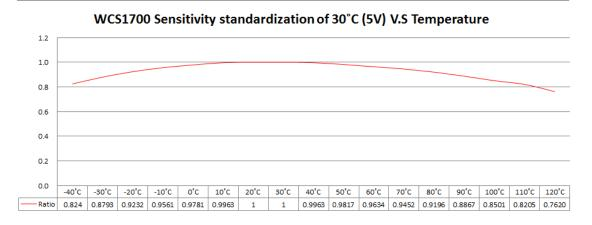




Primary Current--IP(A)



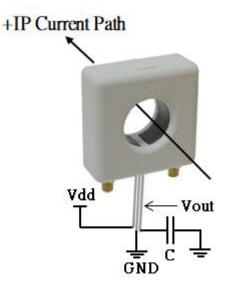
WCS1700



WCS1700 Sensitivity standardization of 30°C (3.3V) V.S Temperature



Application Circuit:



Capacitor C(0.01uF~0.1uF) is recommend to be connected between Vout and GND to reduce output noise.



WCS1700

Package Information:

(Unit:mm)

